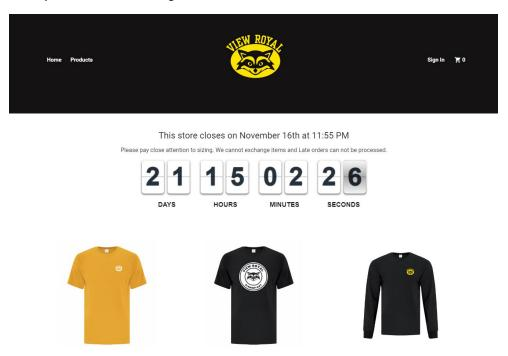
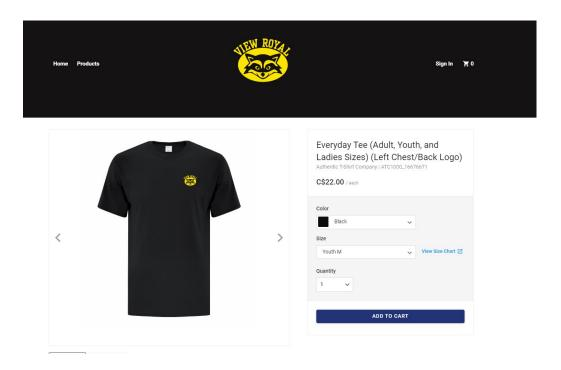
# Step 1: Go to the storefront website: <a href="https://store.passionsports.ca/VRES23">https://store.passionsports.ca/VRES23</a>

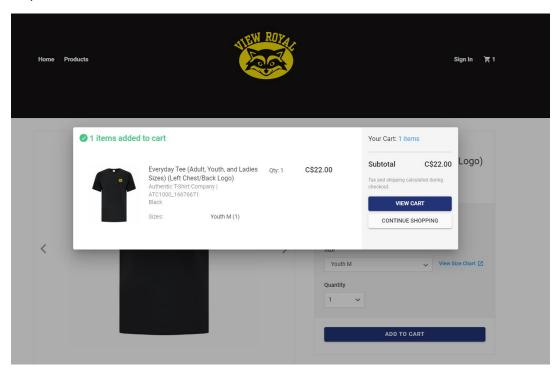
Note: you do not need to sign in and create an account



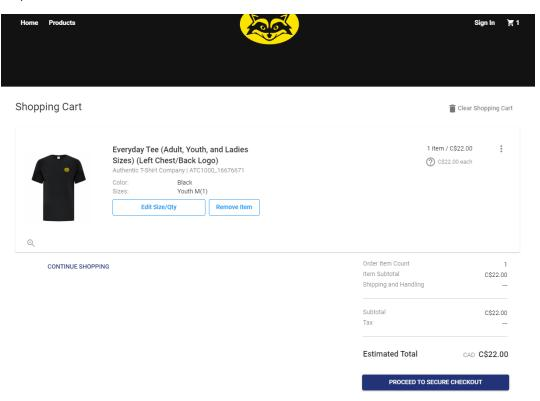
Step 2: Select your items for purchase and choose, colour, size and quantity



Step 3: Add items to card

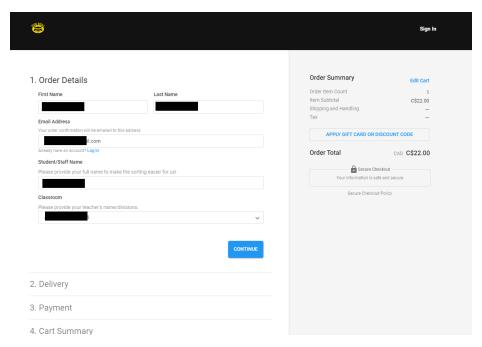


Step 4: Add to cart

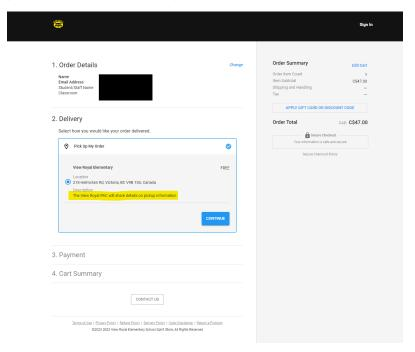


Step 5: When ready go to secure check out and enter in order details

Note: If placing an order for multiple students select the name and classroom of the eldest student

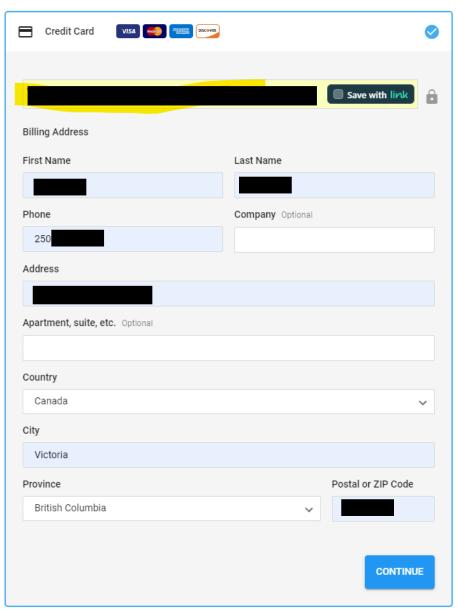


Step 6: Delivery will be similar to how Purdy chocolates are distributed. Orders will be available for pick up on a predetermined date after school (tentatively December 14). Those orders that are not picked up on that date will be sent home with the respective student the next school day. If you do not want your order sent home with your child, please contact the PAC to arrange alternative arrangements.

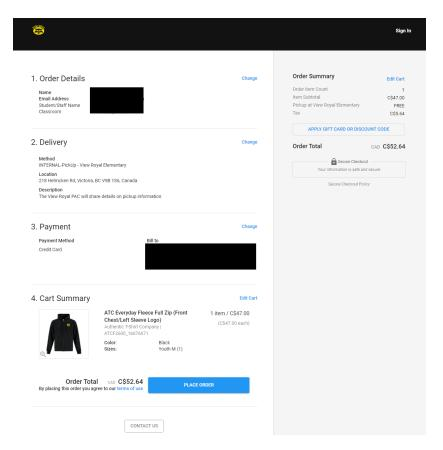


Step 7: Add payment info. All payments must be done with credit card.

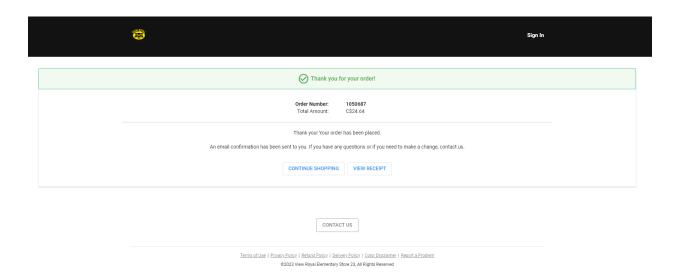
Select how you would like to pay for your order.



Step 8: Review cart summary and if accurate click 'place order'



Upon submitting order you will receive confirmation and an order number.



Example of email with order details that will be sent to the email provided in the order.

